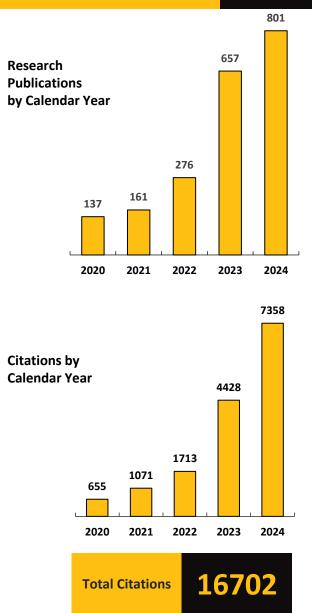


RESEARCH PORTFOLIO - 2024



Journal Articles & Conference Papers by Calendar Year

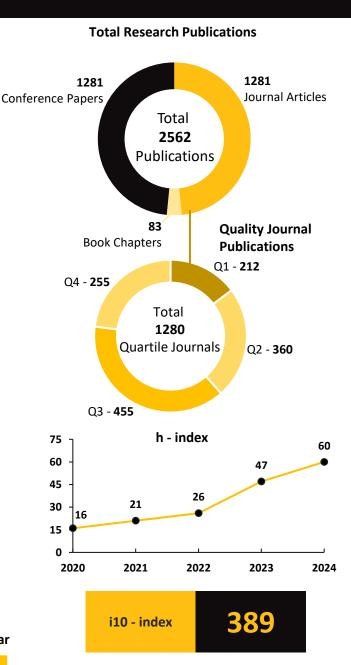
YEAR	JOURNAL ARTICLES	CONFERENCE PAPERS
2020	63	68
2021	45	100
2022	143	118
2023	237	397
2024	298	455
TOTAL	786	1138

Intellectual Property Assets

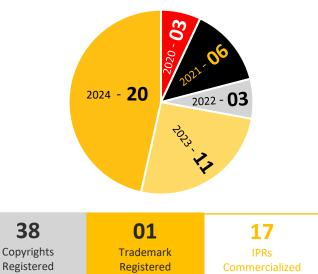
763 **Patent Applications**



86 **Designs Granted** 38

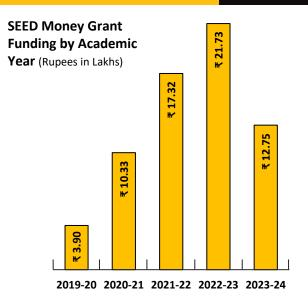


Patent Grants by Calendar Year



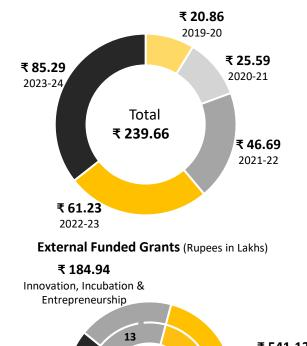


RESEARCH ACTIVITY AND EXPENDITURE - 2024



Amount Received through Industrial Consultancy by Academic Year

ACADEMIC YEAR	NUMBER OF PROJECTS	AMOUNT (in Lakhs)
2018-19	03	₹8.37
2019-20	07	₹ 31.05
2020-21	07	₹ 10.66
2021-22	10	₹ 11.76
2022-23	04	₹8.5
TOTAL	31	₹ 70.34





Lakhs

RESEARCH AND EDUCATION CENTERS	COST OF EQUIPMENT (RUPEES IN LAKHS)
Center for Artificial Intelligence and Deep Learning Solutions	27,98,370
Center for Big Data Computing	9,10,000
Center for Cloud Computing Development	8,00,000
Center for Developing AR/VR Solutions	22,98,370
Center for Digital Forensics and Cyber Operations	4,20,000
Center for IoT, Sensor and Instrumentation Engineering	44,60,000
Center for Aerospace Research and Development	1,34,08,000
Center for Materials Testing and Characterization	14,16,000
Center for Advanced New Materials and Energy Research	5,90,377
Center for Research on Alternative Energy Sources	49,25,000
Center for Analysis and Design of Structures	6,00,000
TOTAL	3,26,26,117

Research Expenditure by Academic Year (Rupees in Lakhs)