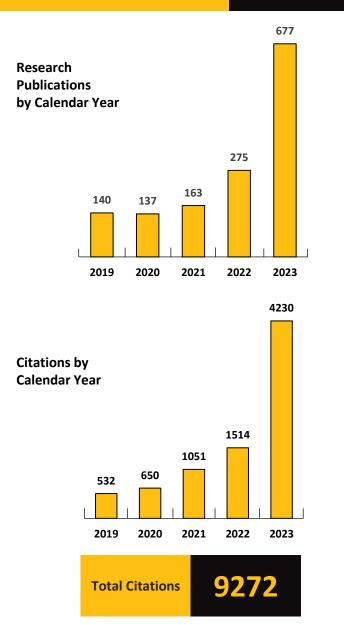


RESEARCH PORTFOLIO - 2023



Journal Articles & Conference Papers by Calendar Year

YEAR	JOURNAL ARTICLES	CONFERENCE PAPERS
2019	104	29
2020	63	68
2021	48	100
2022	142	118
2023	263	397
TOTAL	620	712

Intellectual Property Assets

Total Research Publications 823 1018 **Conference Papers Journal Articles** Total 1889 **Publications** 48 **Book Chapters Quality Journal Publications** Q1 - **150** Q4 - 234 Total 1018 Quartile Journals Q2 - **242** Q3 - **392** h - index 47 50 40 26 30 21 16 20 **-** 14 10 0 2019 2020 2021 2022 2023 210 i10 - index **Patent Grants by Calendar Year** 03 2020 11 06 2023 2021 03 2022

671Patent Applications

23
Patents Granted

84Designs Granted

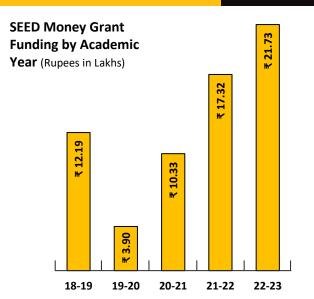
38Copyrights
Registered

01Trademark
Registered

17
IPRs
Commercialized



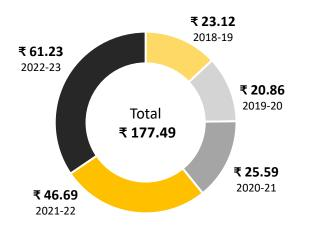
RESEARCH ACTIVITY AND EXPENDITURE - 2023



Amount Received through Industrial Consultancy by Academic Year

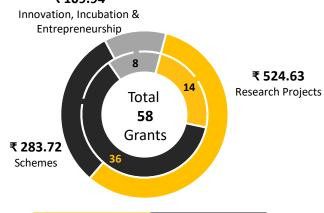
ACADEMIC YEAR	NUMBER OF PROJECTS	AMOUNT (in Lakhs)
2018-19	03	₹ 8.37
2019-20	07	₹ 31.05
2020-21	07	₹ 10.66
2021-22	10	₹ 11.76
2022-23	04	₹ 8.5
TOTAL	31	₹ 70.34

Research Expenditure by Academic Year (Rupees in Lakhs)



External Funded Grants (Rupees in Lakhs)





Total Amount through Grants

RESEARCH AND EDUCATION CENTERS	COST OF EQUIPMENT (RUPEES IN LAKHS)
Center for Artificial Intelligence and Deep Learning Solutions	27,98,370
Center for Big Data Computing	9,10,000
Center for Cloud Computing Development	8,00,000
Center for Developing AR/VR Solutions	22,98,370
Center for Digital Forensics and Cyber Operations	4,20,000
Center for IoT, Sensor and Instrumentation Engineering	44,60,000
Center for Aerospace Research and Development	1,34,08,000
Center for Materials Testing and Characterization	14,16,000
Center for Advanced New Materials and Energy Research	5,90,377
Center for Research on Alternative Energy Sources	49,25,000
Center for Analysis and Design of Structures	6,00,000
TOTAL	3,26,26,117